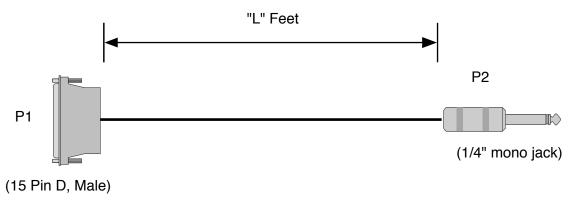
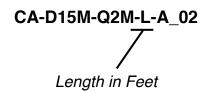
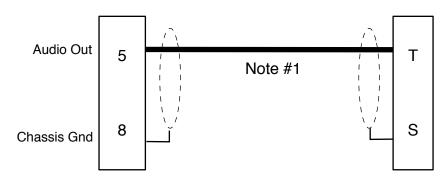
Cable Layout:





Wiring Information:



Notes:

- 1. All four conductors are connected to pin 5 and to the tip of the 1/4" jack connector
- 2. 15 pin DB-15 connector: Use high quality supplier such as AMP or equivalent.
- 3. High quality male 1/4" jack connector.
- 4. Use low capacitance, shielded, star quad, high flex audio cable.
- 5. Wiring and cable layout as shown.

Rev	Date	Originator	Description		
01	10-6-06	NKW	Original release		
02	4-14-09	CJA	Added information table		
		·			

EE	ADVANCED SIMULATION TECHNOLOGY inc. 500A Huntmar Park Drive, Herndon, VA 20170 www.asti-usa.com	
Cage Code	OVFW3	
Title	Audio Cable, IRIS output to 1/4" jack	
Dwg #	CA-D15M-Q2M-L-A_02	
Sheet	1 of 1	

Industry connector Sub Group	ASTi Part Number Sub Group	Source Device	ASTi Part Number	Current Revision Number	Description & Case Use	Special Notes
DB15	D15*	ACU, ACU2	CA-D15M-Q2M-L-A	02		

ı

T